


ICARE PARTNER SET-UPS

All Icare Beds can be made for couples to sleep side by side with no gap between mattresses. You simply choose in 3 steps.

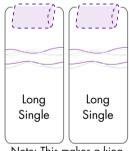
- 1. Choose which model each partner wants.
- 2. Choose the bed size (long single or king single)

3. Choose which side each partner will be sleeping on. This can be filled out on the Icare Partner Bed Assessment Script Form.

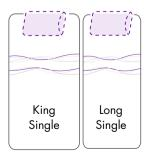
Note: Headboards are sold as a separate item and can only be sold to fit each side. You cannot get a one piece headboard for Partner Bed configurations.

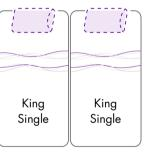


SIDE X SIDE SIZE CONFIGURATIONS:



Note: This makes a king size bed





This form can be completed using our online form, or scanned in using PDF document.



icaremedicalgroup.com





Centre rails are upholstered and recessed.



Side x side configurations.



No gap between the mattresses



Separate headboards for each bed.

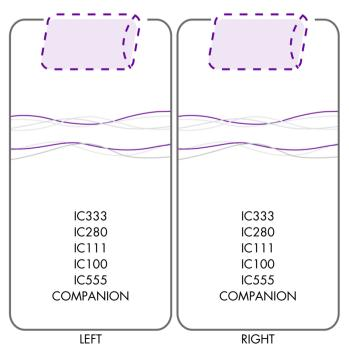


Mix and match bed models.



Left or right side sleeping preferences.

MODEL CONFIGURATION OPTIONS:



- No gap between the mattresses
- Fully upholstered surround
- Separate headboards
- Compatible with all side rails and accessories



HOMECARE BED SCRIPT FORM

Client Name:			
Referrer Name:		Phone Number:	
Email:			
Equipment Supplier:		Store Contact:	
1. Bed Model	2. Bed Size	3. Bed Colour	
 □ IC111 □ IC280 □ IC333 □ IC555 □ IC777 □ IC100 □ Companion □ IC280JNR 	 Long Single King Single Double Queen Split Queen Partner Set-up * * For Partner Set-up's it is also required to supply the 'Partner Bed Assessment Script Form'. 	r 💾 . / .	☐ Mist ☐ Royal ☐ Noir ☐ Vinyl Sand ☐ Vinyl Bison ☐ Vinyl Slate ☐ Vinyl Kiwi ☐ Vinyl Kiwi
4. Bed Corner Desi	gn 5. Mattress**	6. HB/FB	7. Over Bed Tables
CurveX®	 ActiveX[™] IC15 ActiveX[™] IC20 ActiveX[™] IC25 ActiveX[™] IC30 Medical M1 Medical M2 Medical M3 VersaFlo3® Latex IC30JNR 	 Headboard Footboard 3 Button HB 3 Button FB Amsterdam HB Amsterdam FB Cologne HB Cologne FB Karlstead HB Karlstead FB 	Charcoal Table Top Bed Table - Low Bed Table - Standard Bed Table - C Shape White Ash Table Top Bed Table - Low Bed Table - Standard Bed Table - C Shape Organiser Tray
8. Accessories	9. Assistance Rails	10. Sheets & Pro	tection** 11. Pillow
 Bedside Pouch Bedside Table - Bedside Table - Bedside Tray - F 	Right 🔲 High Side Rail	r; or, 🔲 Pillow Protec ht 🗌 Absorbent Bo	harcoal Classic rector Curve ver Cloud er Conform tors
Signature:		Date:	

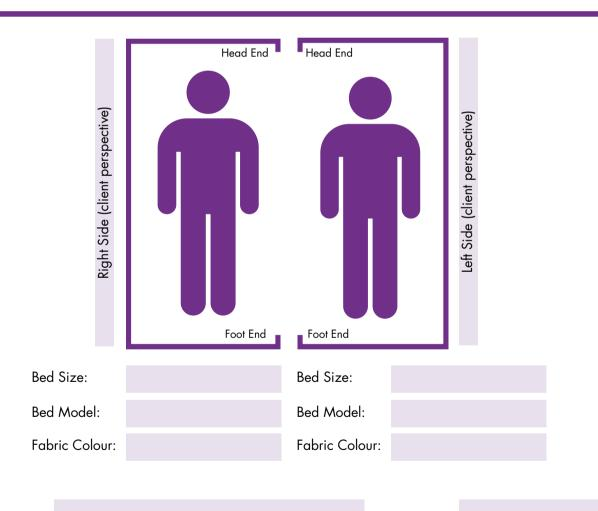


PARTNER BED ASSESSMENT SCRIPT FORM

IMPORTANT!

- 1. Please ensure the client's bedroom layout is considered when confirming the sleeping side of the bed users (e.g. access to bathroom, carer access etc.).
- 2. Any two Icare bed models can be used in a partner set-up.
- 3. The client must sign the form to confirm they understand and confirm the bed layout before manufacturing process can begin.
- 4. Please complete all information on this form before submission.
- 5. Note: When the partner set-up (two beds) are in place, there is NO gap between the mattresses.

Client Name:	Reference:	(Must not be left blank):
Referrer Name:	Phone Number:	
Email:		
Equipment Supplier:	Store Contact:	



Signature:

Date:



icaremedicalgroup.com